DREAM 2.0: ERT Placement and Beyond

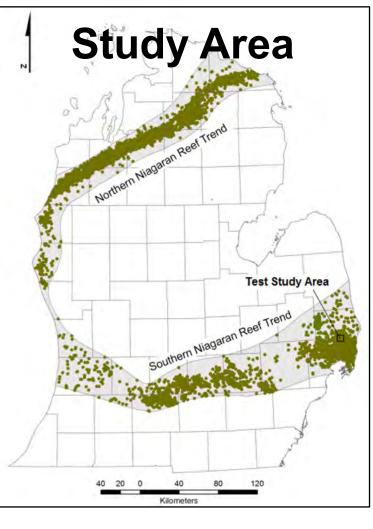
Catherine Yonkofski, Jonathan Whiting, Jeff Burghardt Pacific Northwest National Laboratory

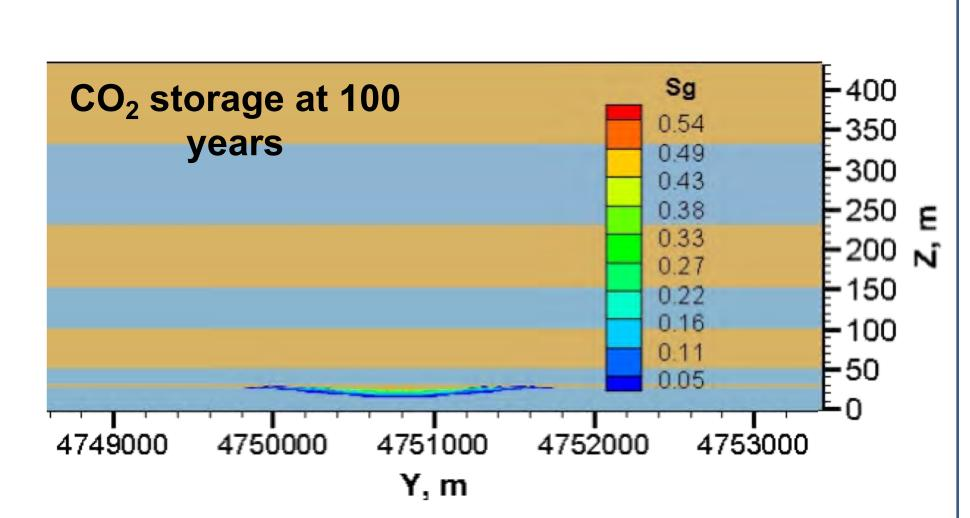


Proudly Operated by **Battelle** Since 1965

Introduction

We demonstrate an application of the new **DREAM 2.0 ERT module** to a hypothetical CO₂ storage site. The site was based on a study area in southeast Michigan which is near several large power plants. The site was part of a regional wellbore integrity (WBI) research project that evaluated the measures and costs needed to fix legacy oil and gas wells in Michigan and Ohio (Sminchak et al., 2016).

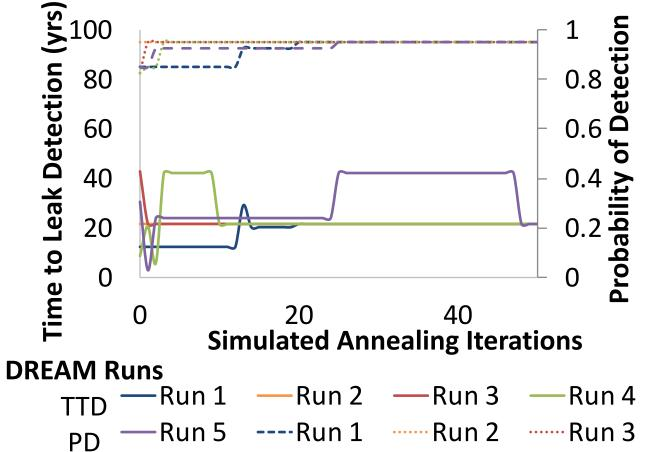




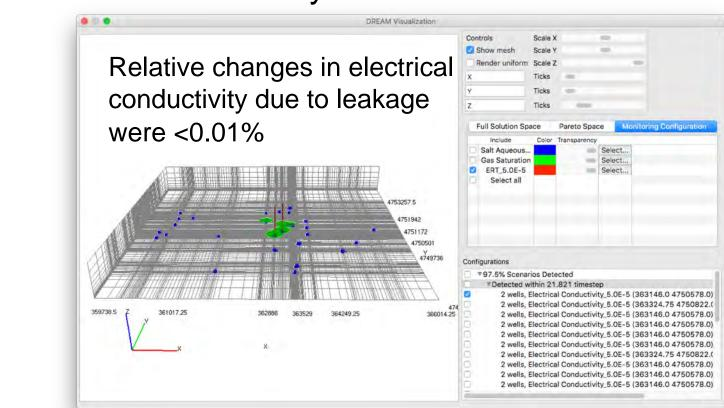
DREAM/E4D Coupling

1. Leak Scenario Simulations Hypothetical brine and CO_2 leaks into an overlying aquifer were modeled over 50 years Abandoned Wells (~500 m bgs) **Time to Leak Detection** 475370 NRAP's WLAT tool 635 435 4752700 3360000 estimated leak rates 361000 through 43 abandoned 363000 wellbores 000aar 4747700 11 of 43 exhibited CO2 Gas Saturation (-) gaseous CO₂ leaks, 0.13 0.17 0.21 0.25 0.29 0.34 0.38 the rest only showed Aqueous Density (kg/m^3) brine leakage 1105.2 1129.1 1153.0 1176.9 1081.3 **2. ERT Geophysical Modeling** E4D computed 300 pole solutions for E4D Ê 500 each scenario Depth 009 Generated pole-700 current injection pole difference leak zone 800 surveys from 0.6 1.0 0.2 0.4 0.8 1.2 1.4 Distance (km) baseline Change in log10 Conductivity (S/m) -0.025 -0.012 -0.0 0.012 0.025 **3. Optimal Monitoring Design** Time to leak detection was

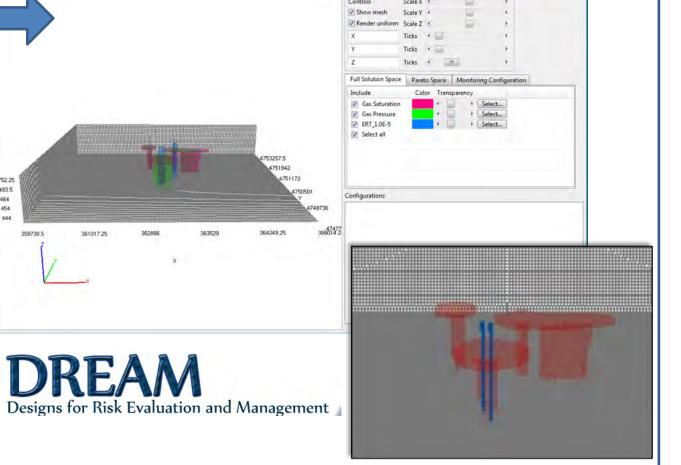
DREAM results show the optimal placement locations for **ERT monitoring schemes** to detect CO_2 leaks with the **highest probability, in the lowest amount of time** across all potential scenarios.



While this data demonstrates the DREAM/ERT sensor placement algorithm, leaked volumes were small relative to realistic ERT detectability.



determined for each scenario DREAM used a simulated annealing algorithm to optimize well placements for cross-hole ERT sensors



Conclusions

Results

- The utility of the DREAM/ERT module is shown; however, modeled physical and chemical changes within the monitoring zone were very small and uncertain in space and time.
- Need to ensure models are refined enough to capture small changes and monitoring technologies are sensitive enough to detect them.











Catherine Yonkofski, PhD Pacific Northwest National Laboratory Catherine.Yonkofski@pnnl.gov