Slipstream pilot plant demonstration of an aminebased post-combustion capture technology for CO<sub>2</sub> capture from coal-fired power plant flue gas

## **DOE funding award DE-FE0007453**

2015 NETL CO<sub>2</sub> Capture Technology Meeting Krish R. Krishnamurthy, Linde LLC June 24, 2014 Pittsburgh, PA

THE LINDE GROUP

Linde

## Linde, a fully integrated gases and engineering company with a long experience in the field of CO<sub>2</sub> handling

### C THE LINDE GROUP

#### CO<sub>2</sub> Capture and injection



LNG plant for Statoil in Snøhvit/Norway with  $CO_2$ capture from natural gas using OASE<sup>®</sup> purple and  $CO_2$  re-injection off-shore

#### **CO**<sub>2</sub> Wash Units

Experience in design and erection of different wash processes for CO<sub>2</sub> removal

- Linde-Rectisol®
- BASF OASE® technology
- Benfield



#### **CO<sub>2</sub> Food Grade Plants**



Removal of impurities like Hydrocarbons, Heavy metals, O<sub>2</sub>, H<sub>2</sub>O for food grade CO<sub>2</sub>

#### CO<sub>2</sub> Transport and distribution



Linde

#### Project Budget : DOE funding and cost share (Amended Aug 2014)



	Budget Period 1	Budget Period 2	Budget Period 3	Total
Source	Dec 2011 – Feb 2013	Mar 2013 - Aug 2014	Sep 2014 – Aug 2016	
	Design & Engineer	Procure & Build	Operate & Test	
DOE Funding	\$2,670,173	\$11,188,501	\$2,360,173	\$16,218,847
Cost Share	\$667,543	\$4,335,102	\$1,472,506	\$6,475,151
Total Project	\$3,337,716	\$15,523,602	\$3,832,679	\$22,673,998

March 2015	Budget	Actual
Total	\$19.33m	\$19.48m
DOE	\$14.23m	\$14.33m
Cost share	\$ 5.10m	\$ 5.15m

Cost s	Cost share commitments:			
Linde: \$5,884,411				
BASF:	\$	493,360		
EPRI: \$ 97,379				

Linde

#### **Project Participants and Role**

**BASF** We create chemistry







Partner/ Organization	Lead contact(s)	Key Role(s)
DOE-NETL	Andrew P. Jones, Project Manager	-Funding & Sponsorship
Linde LLC	Krish Krishnamurthy Stevan Jovanovic Devin Bostick	-Prime contract -Overall program management -Operations and testing
BASF	Sean Rigby (BASF Corp) Gerald Vorberg (BASF SE)	-OASE® blue technology owner -Basic design -Solvent supply and analysis
EPRI	Richard Rhudy	-Techno-economics review -Independent validation of test analysis and results
Southern Co./NCCC	Frank Morton Justin Anthony	-NCCC Host site (Wilsonville, AL) -Infrastructure and utilities for pilot plant build and operations
Linde Engineering, Dresden	Torsten Stoffregen Dirk Bauersfeld Annett Kutzschbach	-Basic engineering -Support for commissioning -Operations and testing
Linde Eng. – North America	Luis Villalobos Drew Amis; Edgar Perez	-Detailed engineering -Procurement and installation

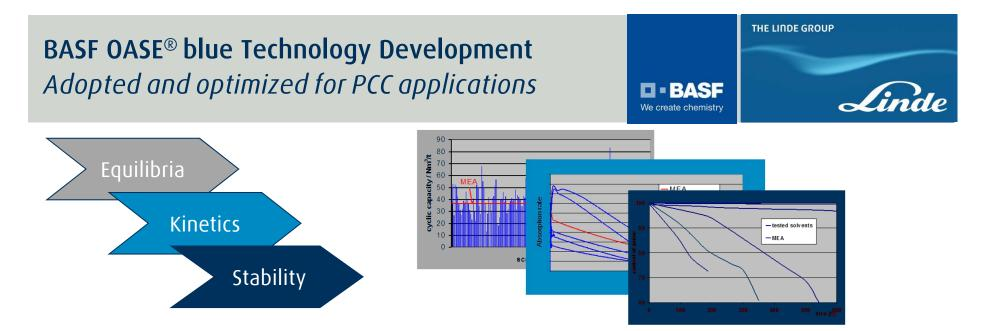
### Project Objectives

#### **Overall Objective**

Demonstrate Linde-BASF post combustion capture technology by incorporating BASF's amine-based solvent process in a 1 MWe slipstream pilot plant and achieving at least 90% capture from a coal-derived flue gas while demonstrating significant progress toward achievement of DOE target of less than 35% increase in levelized cost of electricity (LCOE)

#### **Specific Objectives**

- Complete a techno-economic assessment of a 550 MWe power plant incorporating the Linde-BASF post-combustion CO<sub>2</sub> capture technology to illustrate the benefits
- Design, build and operate the 1MWe pilot plant at a coal-fired power plant host site providing the flue gas as a slipstream
- Implement parametric tests to demonstrate the achievement of target performance using data analysis
- Implement long duration tests to demonstrate solvent stability and obtain critical data for scale-up and commercial application



#### Lab scale

- Ludwigshafen, Germany
- Advanced solvent
   screening,
   development,
   optimization

#### Mini plant

 Ludwigshafen, Germany
 Solvent performance verification

#### Pilot: 0.45MWe

2009, Niederaussem
Process optimization, materials testing

#### Pilot: 1-1.5 MWe

2014, Wilsonville, AL
Design improvements, emissions confirmation







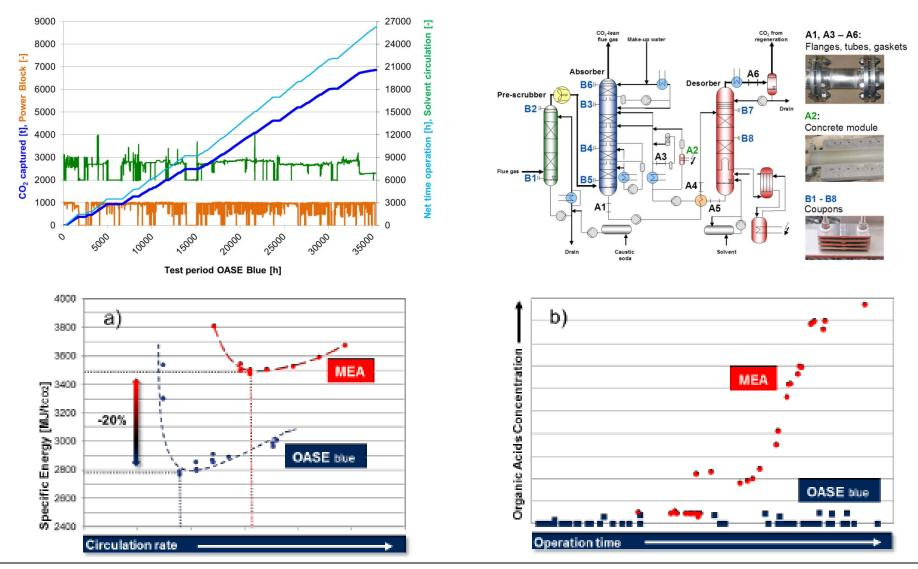
#### Niederaussem Pilot Plant: Operations and test results



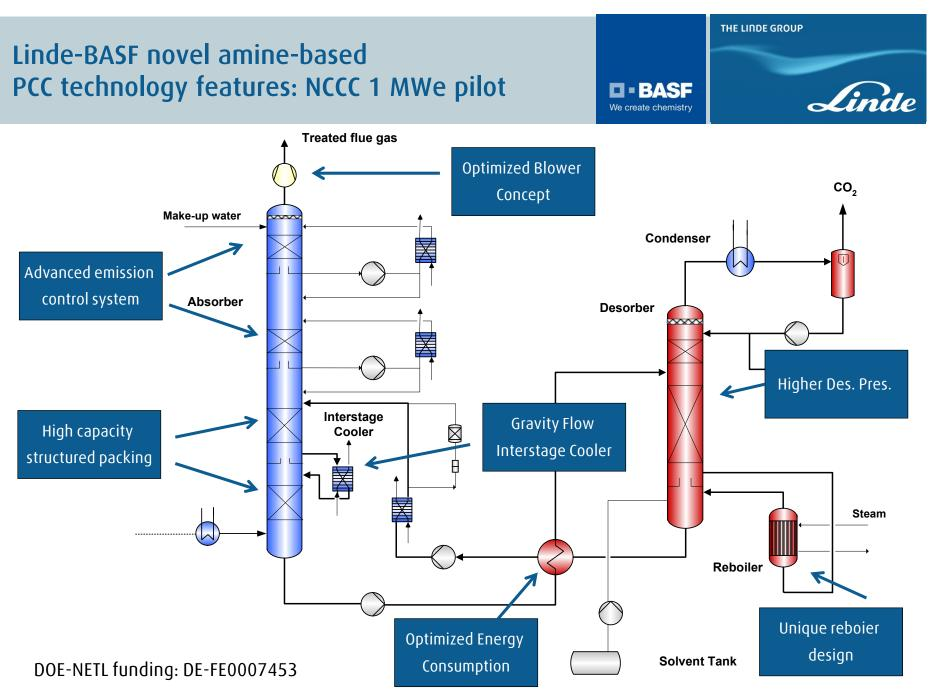
BASF

We create chemistry





Linde Engineering Dresden GmbH Source: Kyoto GHGT11 Note: Specific energy above is intrinsic and does not include process or heat integration



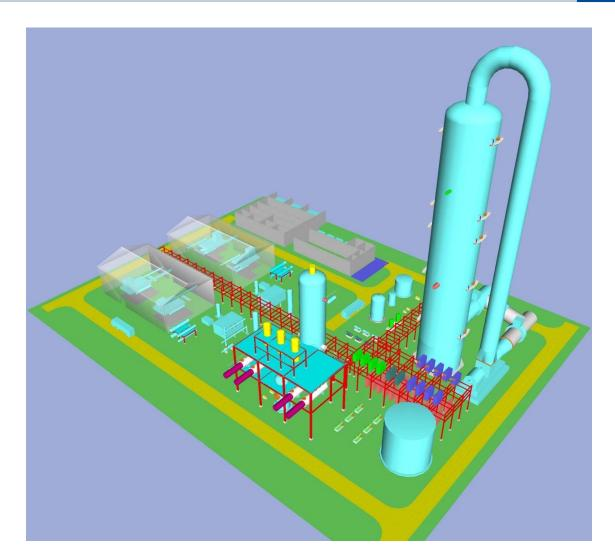
#### Linde-BASF PCC Plant Design for 550 MWe PC Power Plant

THE LINDE GROUP

Linde

**D** - BASF

We create chemistry



 Single train PCC design for ~ 13,000 TPD CO<sub>2</sub> capture
 40-50% reduced plot area to 180m x 120 m

#### Key Budget Period 1 (Design & Engineer) Project Milestones Successfully completed



BP1 (Dec. 1, 2011 - Feb. 28, 2013)

- Submit project management plan (03/09/2012)  $\checkmark$
- Conduct kick-off meeting with DOE-NETL (11/15/2011)  $\checkmark$
- Complete initial techno-economic analysis on a 550 MWe power plant (05/04/2012)  $\sqrt{}$
- Complete basic design and engineering of a 1 MWe pilot plant to be tested at NCCC (06/20/2012)  $\checkmark$
- Execute host site agreement (10/31/2012) completed 01/09/2013  $\sqrt{}$
- Complete initial EH&S assessment (10/31/2012) Completed 12/14/2012  $\checkmark$
- Complete detailed pilot plant engineering and cost analyis for the 1 MWe pilot plant to be tested at NCCC (01/31/2013) Completed 02/15/2013  $\sqrt{}$

#### Key Budget Period 2 (Procure & Build) Project Milestones Successfully Completed



BP2 (Mar. 1, 2013 - Aug. 31, 2014)

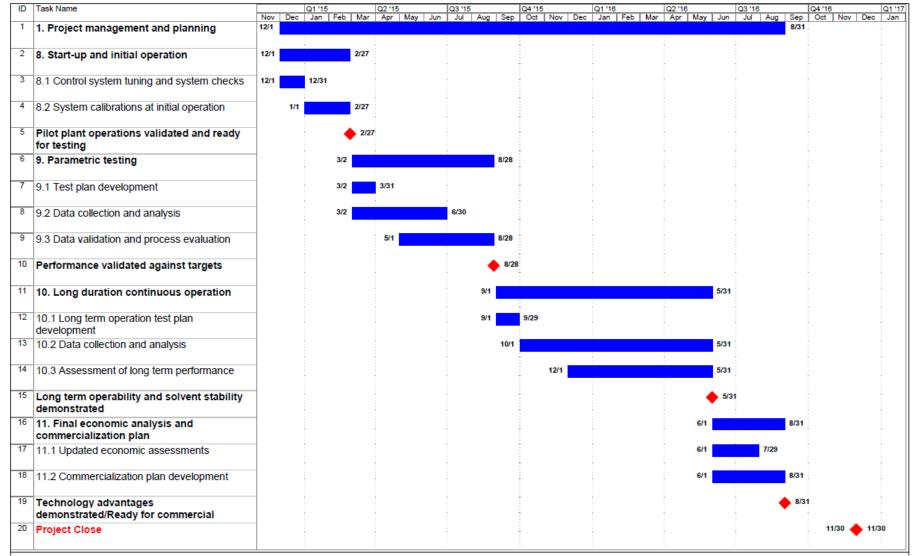
- Complete purchase orders and fabrication contracts for the 1 MWe pilot plant (06/30/2013)  $\sqrt{}$
- Complete shop fabrication of equipment and modules and associated engineering checks (12/15/2013) - Completed 12/20/2013√
- Complete site preparation and foundation installations at NCCC to receive pilot plant (11/15/2013) Completed 1/3/2014  $\checkmark$
- Complete installation of the 1 MWe pilot plant at NCCC (02/28/2014) Completed  $3/28/2014\sqrt{}$
- Mechanical completion of 1 MWe pilot plant at NCCC (05/28/2014) Completed 7/18/2014 $\checkmark$

## BP3 Project Schedule (Continuous availability of site and utilities)

THE LINDE GROUP

We create chemistry





#### Mechanical completion and commissioning

THE LINDE GROUP



• Mechanical completion of the 1 MW<sub>e</sub> pilot plant achieved : July, 2014

• Pre-start up safety review and comprehensive system installation checks against P&ID and design intent performed to identify issues to address prior to start up

• Machine start-up and water recirculation tests were performed in August 2014 to establish functionality and operability of system components. Linde-BASF 1 MW<sub>e</sub> pilot plant at the NCCC

We create chemistry



#### Pilot plant start-up and initial operations

- OASE<sup>®</sup> blue solvent delivery and loading into the NCCC pure solution storage tanks completed in December 2014. Initial solvent loading into the system performed on January 10, 2015
- Stable operations achieved within one week
- Start-up & initial operations phase goals:

-Tune control loops and establish continuous and steady operation

- -Calibrate instruments/analyzers and check out mass and energy balance closures
- -Validate functionality of the unique features in pilot plant
- Demonstrate initial performance and compare against targets

**D = BASF** We create chemistry

THE LINDE GROUP



#### Pilot plant operations philosophy and run time



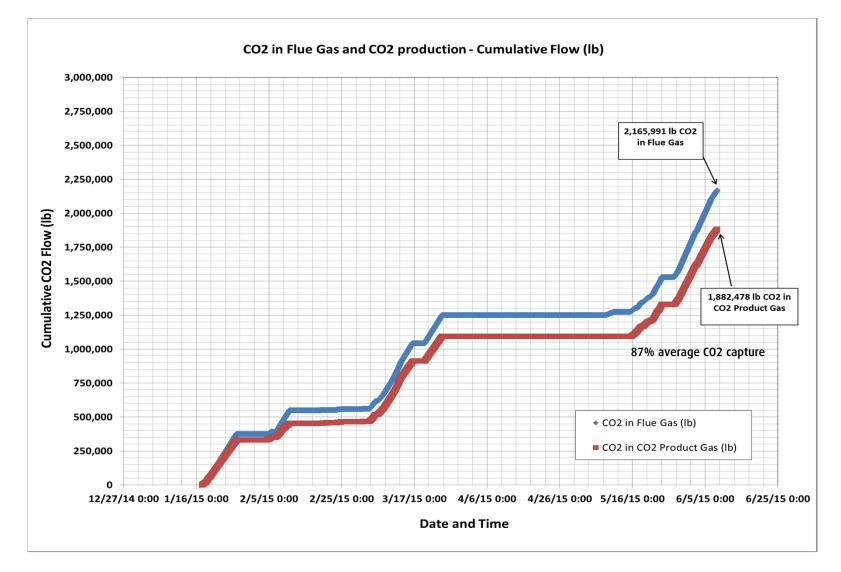
- 24 x 7 operations with 2 x 10 hour shift coverage
- Solvent recirculation continued through entire duration (mostly with steam whenever available) except for minor disruptions.
- System run with flue gas for specific test campaigns

	Time/Date Interval	Hours	Days
Flue Gas	01/16/15 to 06/08/15	1320.2	55.0
Steam	01/16/15 to 06/08/15	1985.0	82.7
Solvent Circulation	01/16/15 to 06/08/15	2193.4	91.4

We create chemistry

#### Pilot plant operations and CO2 capture





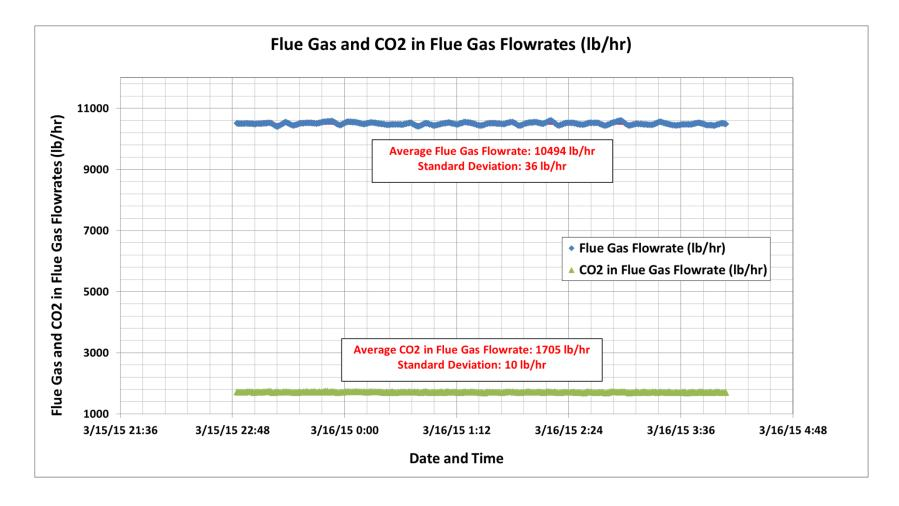
# Flue gas flow rate to the pilot plant is typically very steady

THE LINDE GROUP

**BASF** 

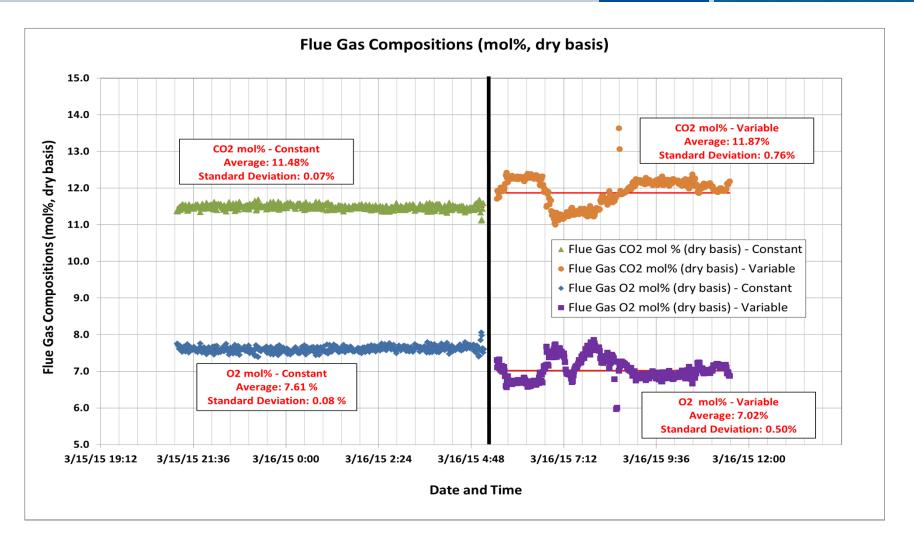
We create chemistry





# Flue gas composition (11.5% CO2; 7.6% O2) typically steady but showed variations from time to time ( $\pm$ 0.6%)





## Pilot plant set up and operations: Overall mass balance closures were excellent

THE LINDE GROUP

**BASF** We create chemistry



Overall Mass Balance (dry basis)			
Time/Date Interval Average Mass Flow In (lb/hr) Average Mass Flow Out (lb/hr) % Difference			
03/15/15 21:10:00 to 03/16/15 11:30:00	10180.02	10234.55	0.53%

CO2 Mass Balance			
Average CO2 Mass Flow In Time/Date IntervalAverage CO2 Mass Flow Out (lb/hr)Average CO2 Mass Flow Out % Difference			
03/15/15 21:10:00 to 03/16/15 11:30:00	1729.01	1716.15	0.75%

CO2 Production	n Mass Flowrate vs. CO2	2 Content Solvent	Analysis
	CO2 Product		
	(lb/hr)	CO2 Product (lb/hr)	
Time/Date Interval	(calc. from solvent analysis)	(measured)	% Difference
03/13/15 06:00:00 to		· · ·	
03/13/15 07:30:00	2348.66	2332.53	0.69%

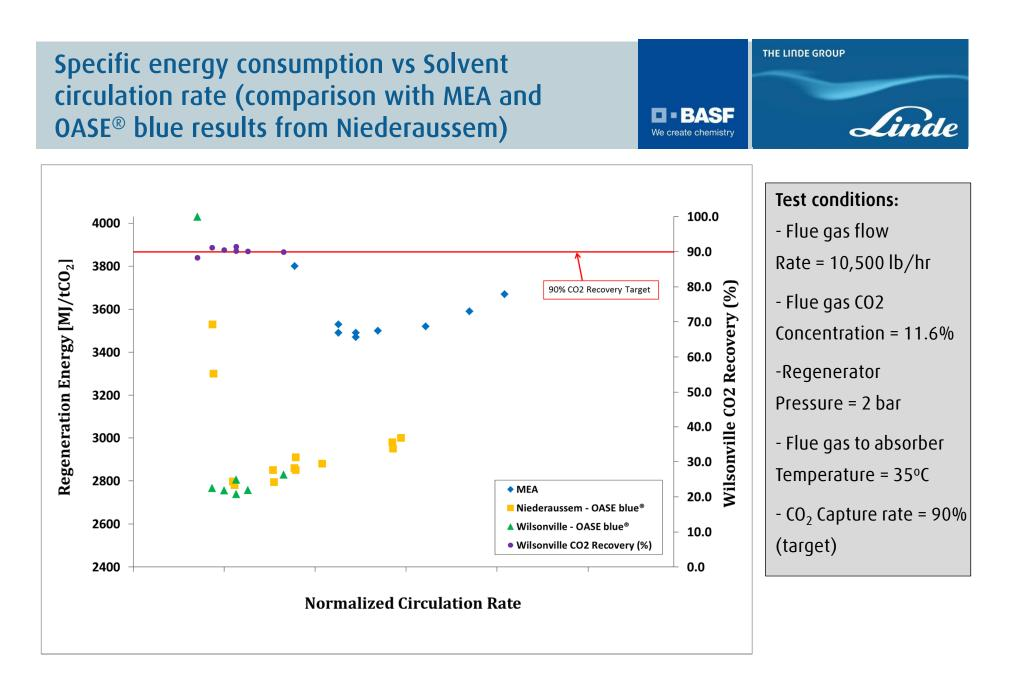
## Water balance has an effect on the overall mass and CO2 balance closures

THE LINDE GROUP

Overall Mass Balance (dry basis)			
Time/Date Interval Average Mass Flow In (lb/hr) Average Mass Flow Out (lb/hr) % Difference			
05/30/15 00:00:00 to 05/30/15 02:00:00	14802.36	14409.53	2.65

CO2 Mass Balance			
Time/Date Interval	Average CO2 Mass Flow In (Ib/hr)	Average CO2 Mass Flow Out (lb/hr)	% Difference
05/30/15 00:00:00 to 05/30/15 02:00:00	2481.01	2453.03	1.13

CO2 Production Mass Flowrate vs. CO2 Content Solvent Analysis			
	CO2 Product (lb/hr)	CO2 Product (lb/hr) (measured)	
Time/Date Interval	(calc. from solvent analysis)		% Difference
05/30/15 00:00:00 to 05/30/15 02:00:00	2369.06	2236.91	5.58



# Pilot plant performance against targets: Initial accomplishments and plans

THE LINDE GROUP

We create chemistry



Performance Attribute	Current achievement against target	Remarks
1. CO2 capture rate	>90% per target	Achieved. Optimized for specific energy.
2. CO2 purity	99.9% dry basis per target	Achieved. Low O2 impurity level for EOR applications
3. Plant capacity	> 1.5 MWe per design target (>15,500 lbs/hr flue gas)	Achieved. Higher capacity testing performed ~10 days in May-June
4. Regenerator steam consumption	~ 2.8 GJ/tonne CO2 (same as Niederaussem consumption)	Energy optimization planned during current parametric test campaign.
5. Emissions control validation	Validation of dry bed (BASF patented) operation per design	Further emissions control optimization during next campaign
6. Regenerator operating pressure	-Currently 2 bar compared with 3 bar target	3 bar tests planned at end of parametric tests
7. Validation of unique features	<ul> <li>(i) high capacity packing,</li> <li>(ii) gravity driven intercooler,</li> <li>(iii) blower downstream of abs.</li> <li>(iv) unique reboiler design.</li> </ul>	Optimization of lean-rich heat exchanger for energy reduction during next campaign

Note: Regenerator steam consumption above is intrinsic and does not include process and heat integration



- Linde and BASF are partnering in the development of an advanced PCC technology incorporating BASF's novel amine-based process, OASE<sup>®</sup> blue, along with Linde's process and engineering innovations
- Performance demonstrated and long term stability validated on a 0.45 MWe lignite fired power plant flue gases (Niederaussem, Germany)

Summary and conclusions

- Nominal 1 MWe pilot plant at the NCCC in Wilsonville, AL commissioned; initial operations & testing have demonstrated stable operation, validation of functional features and initial achievement of several key targets
- Continued parametric testing campaign in progress. Parametric tests aimed at energy optimization, emissions minimization and validation of higher pressure regenerator operation. This will be followed by long duration testing (4-6 months) to demonstrate solvent stability.



#### **Acknowledgements & Disclaimer**

Acknowledgement: This presentation is based on work supported by the Department of Energy under Award Number DE-FE0007453.

- **DOE-NETL Project Manager: Andrew Jones**
- NCCC: Justin Anthony (Lead contact)
- BASF: Sean Rigby, Gerald Vorberg & Gustavo Lozano

Linde: Torsten Stoffregen, Annett Kutzschbach, Dirk Bauersfeld, Stevan Jovanovic, Devin Bostick, Makini Byron, Luis Villalobos, Drew Amis, Edgar Perez

Disclaimer: "This presentation was prepared as an account of work sponsored by an agency of the United States Government. Neither the United States Government nor any agency thereof, nor any of their employees, makes any warranty, express or implied, or assumes any legal liability or responsibility for the accuracy, completeness, or usefulness of any information, apparatus, product, or process disclosed, or represents that its use would not infringe privately owned rights. Reference herein to any specific commercial product, process, or service by trade name, trademark, manufacturer, or otherwise does not necessarily constitute or imply its endorsement, recommendation, or favoring by the United States Government or any agency thereof. The views and opinions of authors expressed herein do not necessarily state or reflect those of the United States Government or any agency thereof."

## Thank you for your attention!

Project DE-FE0007453 2015 NETL CO<sub>2</sub> Capture Technology Meeting Krish R. Krishnamurthy, Linde LLC June 24, 2014 Pittsburgh, PA

THE LINDE GROUP

We create chemistr

