Integrated Process Improvement using Laser and Friction Stir **Processing for Nickel Alloys used in Fossil Energy Power Plant** Applications

Glenn Grant¹, Chris Smith¹, Saumyadeep Jana¹, Jens Darsell¹, Mageshwari Komarasamy¹, Dalong Zhang¹, Anand Kulkarni² and Kyle Stoodt²

¹Pacific Northwest National Laboratory, Richland, WA 99352, ²Siemens Corporation, Charlotte, NC 28277 E-mail: Glenn.Grant@pnnl.gov




Proudly Operated by **Battelle** Since 1965



Objective


This project will investigate and demonstrate an integrated approach using both Laser Processing (LP) and Friction Stir Welding and Processing (FSW/P) to join, repair, and return-to-service Nickel alloy castings and wrought fabrications (such as hot gas path components in gas turbine applications).

Friction Stir Welding / Processing



Challenges with FSW / P of Ni-alloys

Tool wear is the major challenge with welding of Ni alloys using FSW.



A failed FSW tool, Tool material : PCBN + W-Re with W-Re

> Both reaction-based and mechanical tool wear was noted.

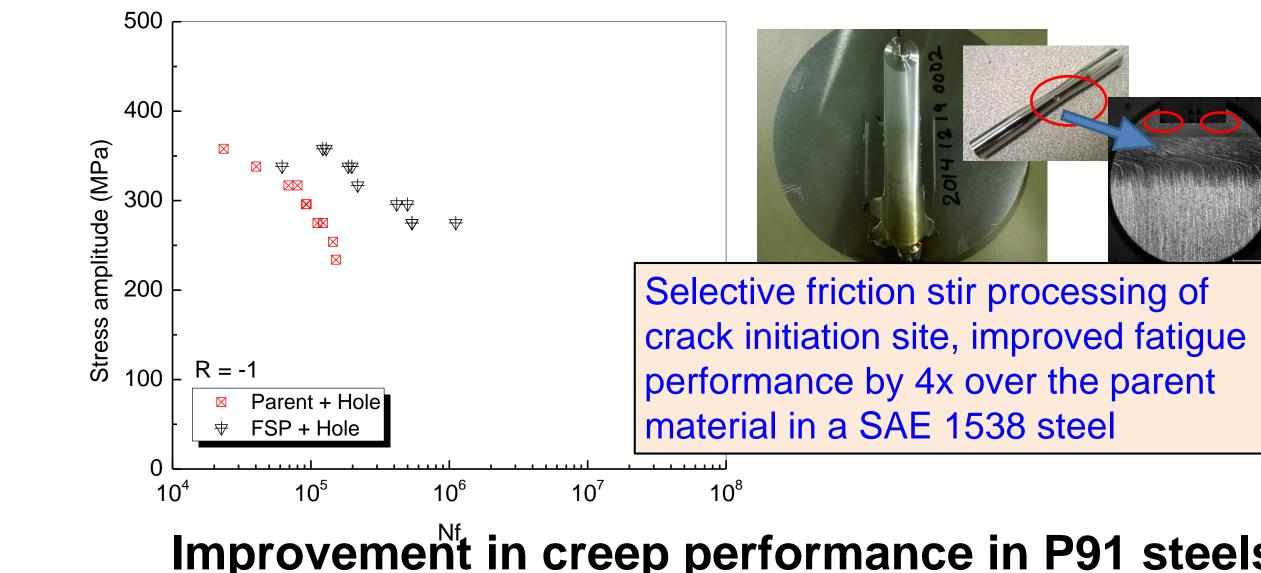
Background

- Challenges exist in conventional fabrication and repair of Ni alloy components. Fabrication challenges include the time and cost of diffusion bonding(DB), the surface preparation needed for DB (and for later application of thermal barrier coatings), the difficulty with hot cracking and liquation cracking when fusion welding is used in fabrication; and for large, expensive Ni alloy castings, near surface casting defects can influence casting integrity and performance.
- Challenges also exist in repair and return-to-service environments. In-service degradation of TBCs requires stripping/ cleaning of the TBC prior to recoating. Laser based processes may prove to be outstanding in this role of surface preparation. Crack or damage repair also represents a problem for Ni alloys when repaired using conventional fusion welding due to Ni alloy propensity to develop hot and liquation cracking after welding.
- Recent technological advancements in laser and

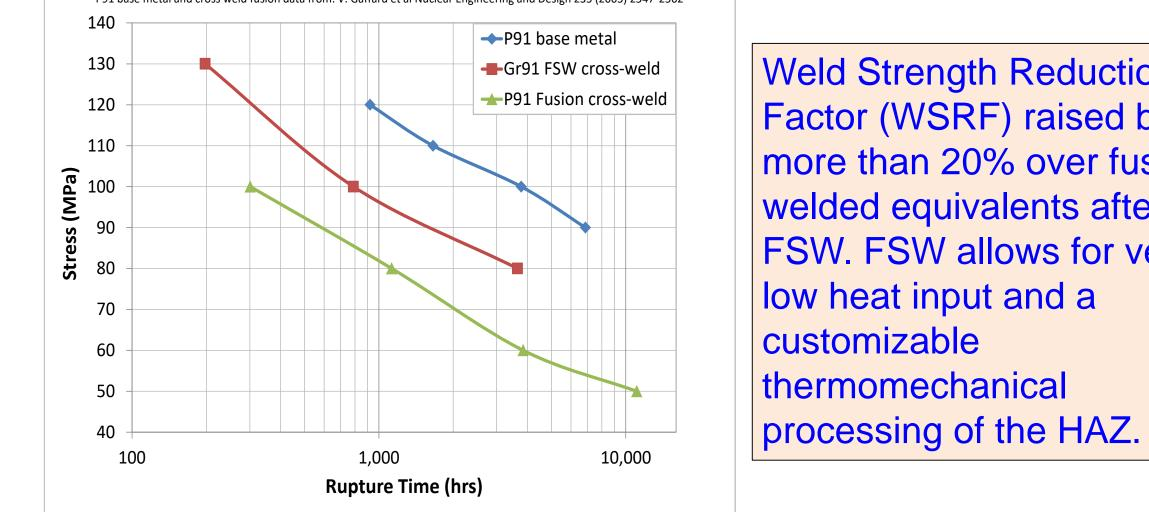


Potential Advantages of Friction Stir Welding from other material systems

Improvement in fatigue performance in med-C steel








Weld Strength Reduction Factor (WSRF) raised by more than 20% over fusion welded equivalents after FSW. FSW allows for very low heat input and a

Tool wear in WC-Co and PCBN-based tools noted while welding various Nickel alloys.


Pre-heating of the plates eliminated tool wear in Haynes 230.

Processing approaches

Developing the Advanced Manufacturing Process for joining Ni-based alloys using FSW (induction preheat, closed loop temperature control, in-process defect detection etc).



PCBN Q-60 tool

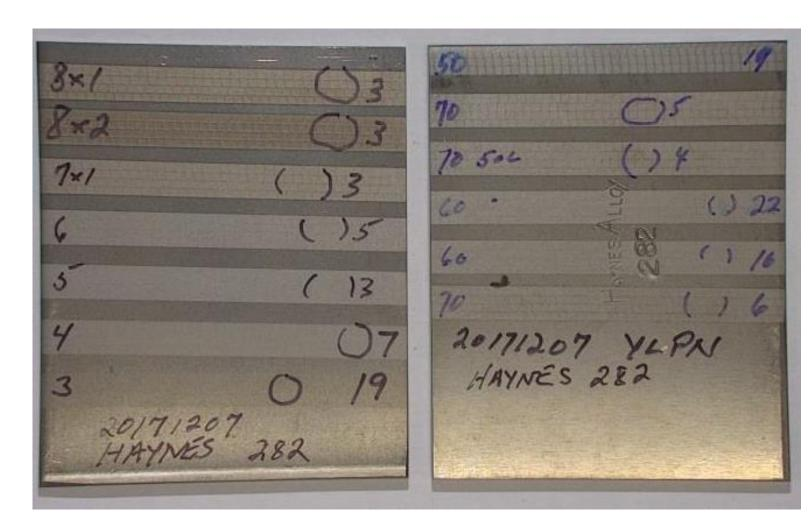


Induction heating will be used to reduce the process loads and subsequent tool wear during FSW

friction stir welding and processing (FSW&P) Offer potential solutions to some of the challenges in the fabrication of components like the transition duct.


Laser Processing

Laser Cleaning of Haynes 282




Laser cleaning efforts needed for removal of pre-oxidation layer prior to diffusion bonding or friction stir welding. Contact Angles of 3-6 degrees were obtained in 1 quick pass

Laser Stripping of Metallic/Ceramic Coatings




Stress corrosion crack repair in 304 SS via FSW




FSW of Ni-base alloys: Previous Results


Defect-free welds were produced with W-Re-4%Hf-C convex tool.

Refined microstructures in FSW nugget





Developing Laser cleaning/ Stripping Process for Ni-based alloys and Coatings




Cleaning Setup with IPG 2DHP Scanner

Anticipated Project Outcome

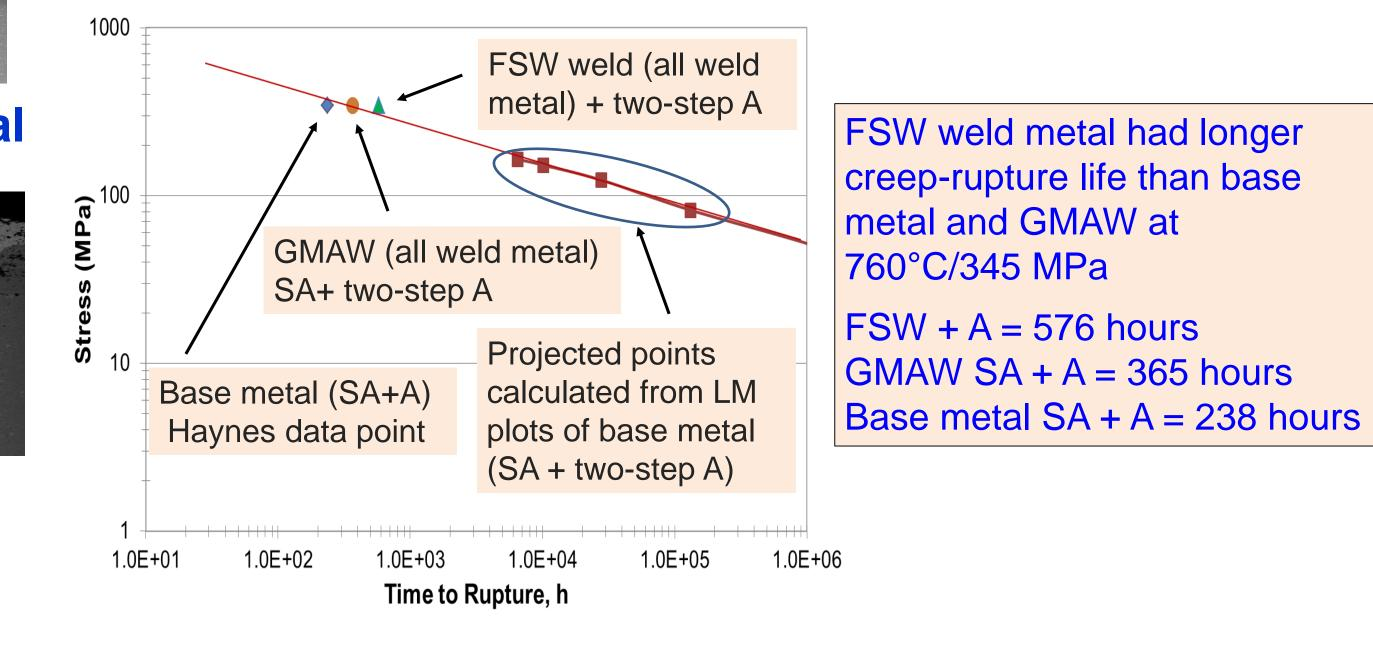
- > The purpose of this project is to develop solutions to the challenges encountered in fabrication, repair and return to service of Ni alloy components in extreme service environments found in fossil energy applications
- > The techniques developed will be applied to materials and

Ceramic and bond coat layer removal


Segment from service run gas turbine vane



Clean/Rapid removal of TBC and bond coat demonstrated, < 1 hr process as opposed to 8 hence chemical hours stripping, O environmentally friendly



geometries relevant to fossil energy systems including gas turbine transition duct materials and Ni alloy castings



It is anticipated that significant cost savings are possible using new advanced manufacturing techniques: Laser stripping reduces coating removal time by >50% compared to chemical stripping. Friction stir welding will reduce component manufacturing by > 25% compared to diffusion bonding.



Acknowledgement

The current work was funded by the US Department of Energy – Office of Fossil Energy National Energy Technology Laboratory - 2019 Crosscutting Technology Program **Vito Cedro - Technical Manager**

Briggs White – NETL Manager

Regis Conrad – Director, Division of Advanced Energy Systems, Office of Fossil Energy, US DOE HQ

